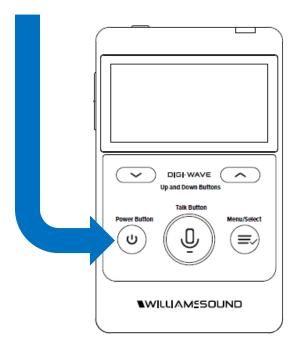
## TWO- WAY WIRELESS SYSTEM INSTRUCTIONS

1. WIPE THE DEVICE AND HEADSET WITH A SANITIZING WIPE AND/OR SPRAY. PLACE A DISPOSABLE MICROPHONE COVER ON THE HEADSET:

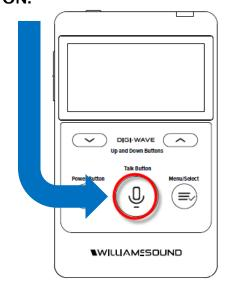


2. TURN ON THE DEVICE BY PRESSING AND HOLDING THE POWER BUTTON UNTIL THE DISPLAY TURNS ON:



**INSTRUCTIONS CONTINUED ON BACK** 

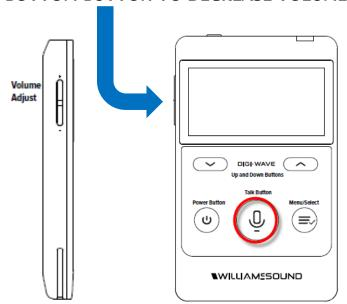
3. TO TOGGLE THE MICROPHONE FOR THE HEADSET, ON AND OFF, TAP THE TALK BUTTON:







4. TO ADJUST THE HEADSET VOLUME, PRESS THE BUTTONS ON THE LEFT SIDE. PRESS THE TOP BUTTON TO INCREASE VOLUME AND THE BOTTOM BUTTON TO DECREASE VOLUME.



- 5. WHEN DONE, TURN OFF THE DEVICE BY PRESSING AND HOLDING THE POWER BUTTON UNTIL THE DISPLAY TURNS OFF.
- 6. THROW AWAY THE MICROPHONE COVER AND WIPE THE DEVICE AND HEADSET WITH A SANITIZING WIPE AND/OR SPRAY.